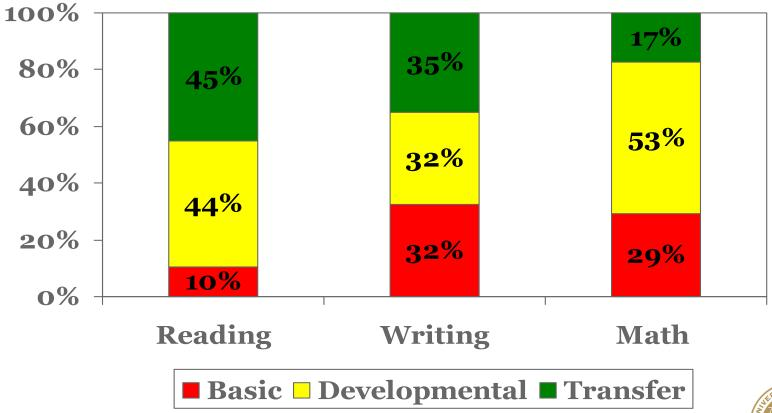
## **UH Community Colleges Gatekeeper Courses**

Success is what counts.

Additional Gatekeeper Courses Fall 2009 - Spring 2010



#### UH Community Colleges' Recent (2009) DOE Graduates Placement





## **Gatekeeper Courses:**

In addition to many other data points, AtD asks colleges to look at courses with high annual enrollment rates and a high rate of students not succeeding. These are called "gatekeeper courses" as they are often pre-requisites to other courses and tend to block a student from continuing towards a degree or certificate.

The Chief Academic Officers at each college have defined gatekeepers as courses that have enrolled more than one half of one percent of a college's unduplicated annual headcount and less than 70% of the registered students receive a C or higher (or equivalent grade).



#### Gatekeeper courses are plentiful – high enrollment/low success (<70% C or higher) 2009-2010

- 44 Hawai 'i CC
- 64 Honolulu CC
- **55** Kapi 'olani CC
- **53** Kaua 'i CC
- **50** Leeward CC
- 69 Maui C
- 60 Windward CC
- 385 UHCC



## and frequently in core subjects

- English 100 (7/7)
- English 22 (7/7)
- English 21 (6/6)
- Math 22/24/25/26/73 (7/7)
- Math 100 (5/7)
- Math 103 (6/6)
- Math 135 (7/7)
- Math 140 (6/6)
- Math 205 (6/6)

8% courses taught are English or math

29% of gatekeepers are English or math



2009-2010

#### **Other frequent gatekeepers**

■ ACC 201 (6/7)

ANTH 200 (5/7)

■ ICS 101 (6/7)

■ JPNS 101 (6/7)

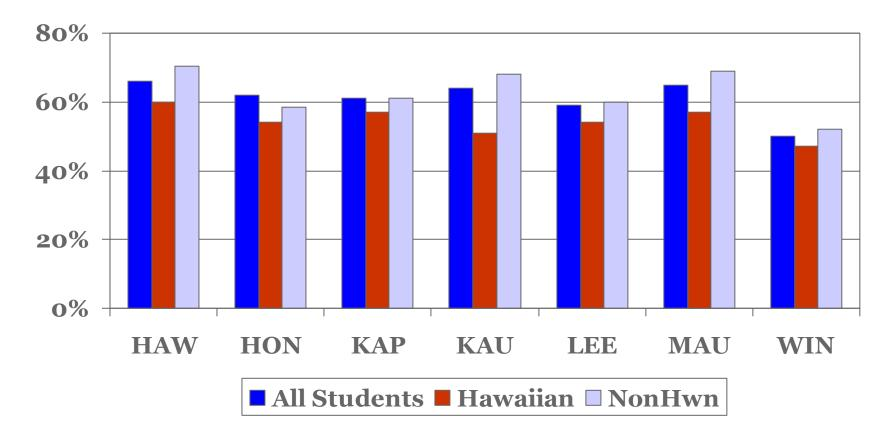
PHIL 100 and 110 (5/7)

SOC 100 (5/7)



2009-2010

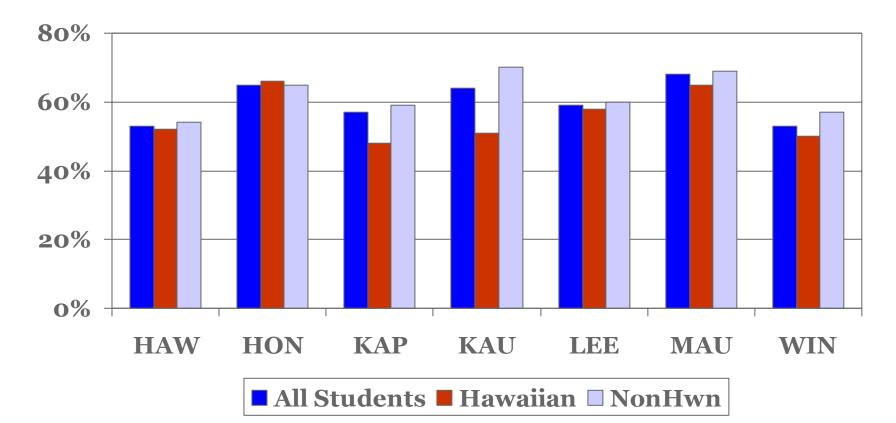
## **Success varies in English 100**



2009-2010

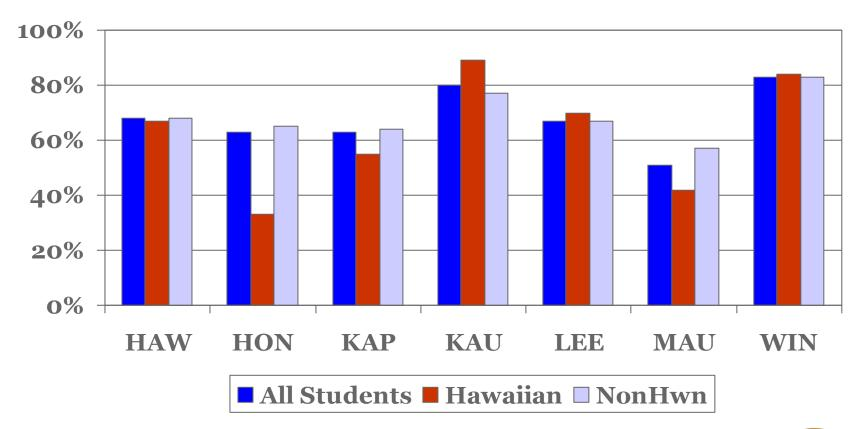


## **Success varies in English 22**



2009-2010

## and Success varies in Math 100





2009 - 2010

## **Begin college data**



#### Hawai 'i Gatekeepers highest enrollments

Course	% Students Succeeding (C or higher)	% of headcount (approximate # )
ENG 100	66%	10% (657)
ENG 21	65%	8%
ENG 22	53%	7%
MATH 22	62%	5%
MATH 1D	58%	4%
MATH 26	68%	4%
MATH 1C	66%	4%
ART 101	67%	3%
ENG 20W	47%	3%
MATH 24	60%	3%
SCI 120	62%	3%

Courses that enroll more than one half of one percent of 2009-2010 unduplicated headcount and <70% are successful.

(Total Gatekeeper courses = 44)



#### Hawai'i Gatekeepers Lowest Success

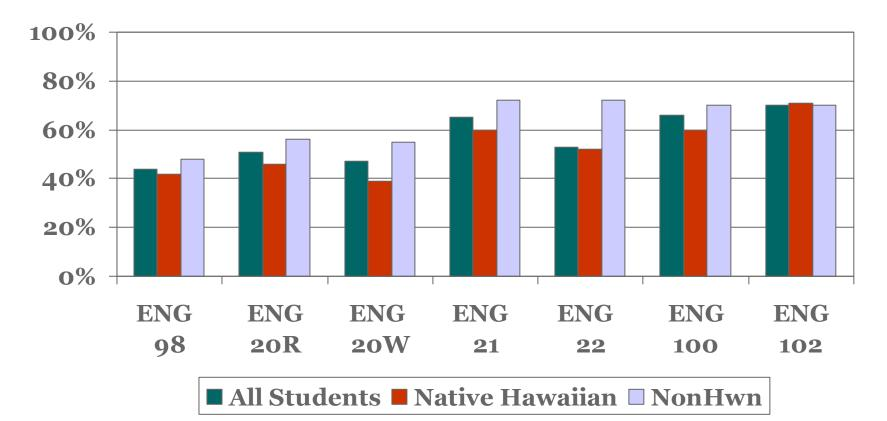
Course	% Students Succeeding (C or higher)	% of headcount
ENG 98	44%	1.25%
ENG 20W	47%	2.87%
HWST 197E	48%	0.68%
SCI 151	49%	0.76%
MGT 20	50%	1.42%
SSCI 150	50%	0.83%
ENG 20R	51%	1.10%
BIOL 100	51%	1.76%
SPCO 130	51%	0.63%
ED 110	54%	0.57%

Courses that enroll more than one half of one percent of 2009-2010 unduplicated headcount and <70% are successful.

(Total Gatekeeper courses = 44)



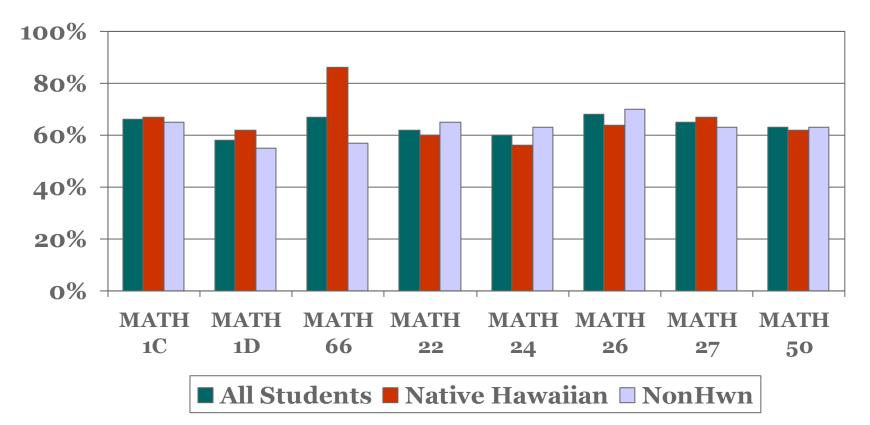
# Hawai 'i CC English Gatekeepers



Courses with <70% successful 2009-2010.



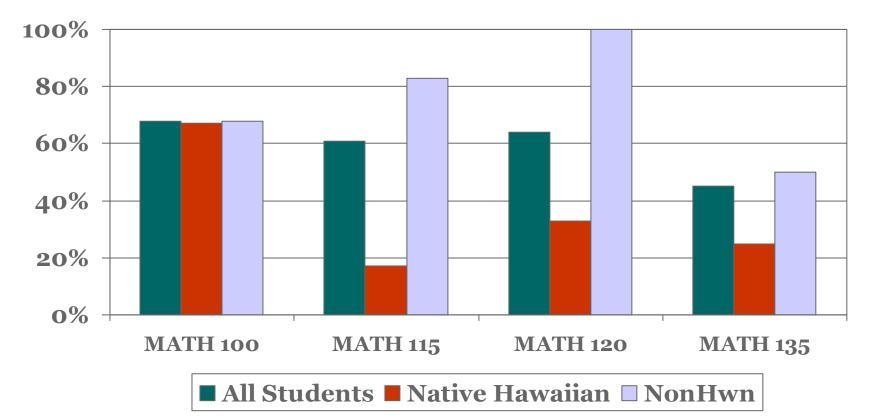
## Hawai 'i CC Math Gatekeepers



Courses that enroll more than one half of one percent of 2009 - 2010 unduplicated headcount and < 70% are successful.

NARSTY OF HYPE

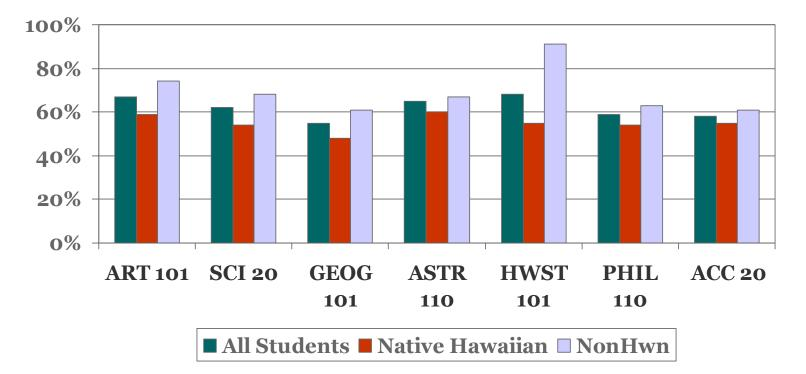
# Hawai 'i CC Math Gatekeepers (2)



Courses that enroll more than one half of one percent of 2009 - 2010 unduplicated headcount and < 70% are successful.



### Hawai 'i CC Other Gatekeepers



Courses that enroll more than one half of one percent of AY 2009-2010 unduplicated headcount and <70% are successful.



## **Begin college data**



#### Honolulu Gatekeepers Highest Enrollment

Course	% Students Succeeding (C or higher)	% of headcount (approximate # )
ENG 100	62%	11% (960)
MATH 20C	35%	7%
MATH 20B	52%	7%
MATH 20D	33%	7%
ENG 22	65%	7%
HIST 151	59%	6%
MATH 25	48%	6%
MATH 24	55%	5%
PSY 100	55%	5%
MATH 103	42%	4%

Courses that enroll more than one half of one percent of 2009-2010 unduplicated headcount and <70% are successful. (Total Gatekeeper courses = 64)



#### Honolulu Gatekeepers Lowest Success

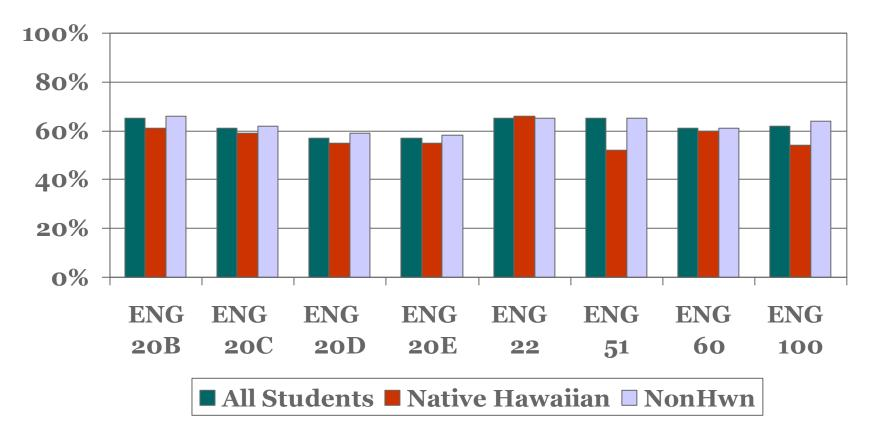
Course	% Students Succeeding (C or higher)	% of headcount
ANTH 200	28%	1.24%
MUS 106	31%	0.61%
MATH 20D	33%	6.55%
MATH 20C	35%	6.92%
ANTH 135	38%	0.87%
MATH 103	42%	4.31%
MATH 135	44%	1.65%
MATH 205	45%	0.56%
ECON 130	45%	1.27%
MELE 101	48%	0.68%

Courses that enroll more than one half of one percent of 2009-2010 headcount and <70% are successful.

(Total Gatekeeper courses = 64)



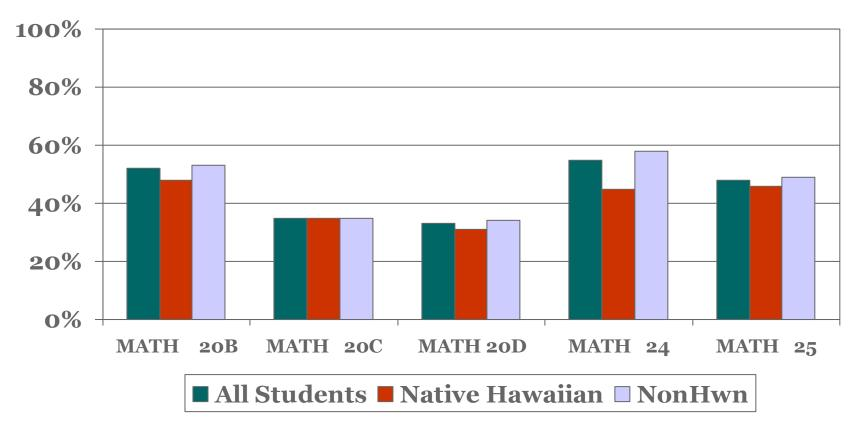
# **Honolulu CC English Gatekeepers**



Courses that enroll more than one half of one percent of 2009-2010 unduplicated headcount and <70% are successful.



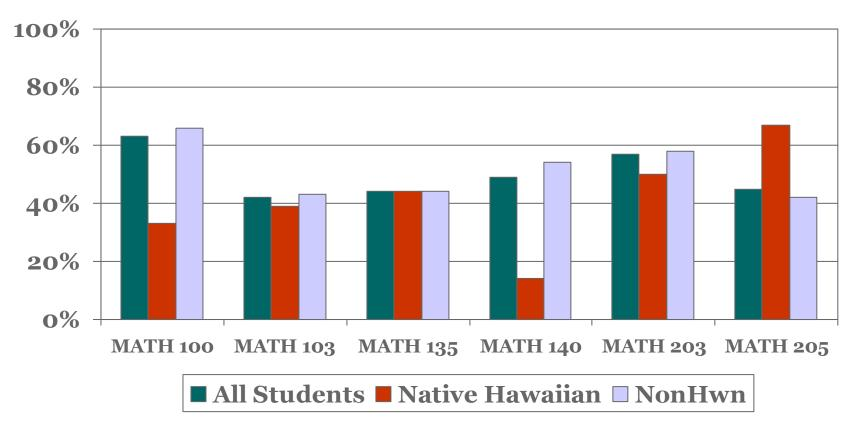
## **Honolulu CC Math Gatekeepers**



Courses that enroll more than one half of one percent of 2009-2010 unduplicated headcount and < 70% are successful.



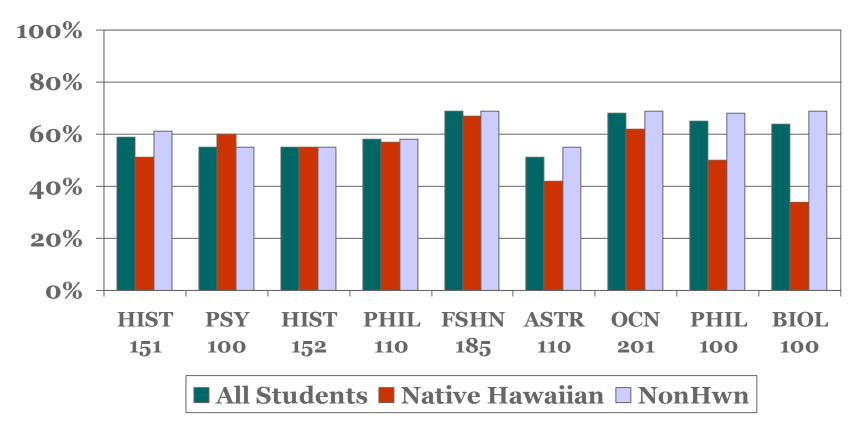
# Honolulu CC Math Gatekeepers (2)



Courses that enroll more than one half of one percent of 2009-2010 unduplicated headcount and < 70% are successful.



## **Honolulu CC Other Gatekeepers**



Courses that enroll more than one half of one percent of AY 2009-2010 unduplicated headcount and < 70% are successful.



## **Begin college data**



#### Kapi 'olani Gatekeepers Highest Encollment % Students Succeeding % of headcount

Course	(C or higher)	(approx # )
ENG 100	61%	12% (2,062)
ZOOL 141	60%	6%
HIST 151	55%	6%
MATH 24	42%	5%
MATH 25	45%	5%
ENG 22	57%	5%
MATH 103	58%	4%
ART 101	56%	4%
HIST 152	62%	4%
FSHE	59%	3%

Courses that enroll more than one half of one percent of 2009 – 2010 unduplicated headcount and < 70% are successful (Total Gatekeeper courses = 55)



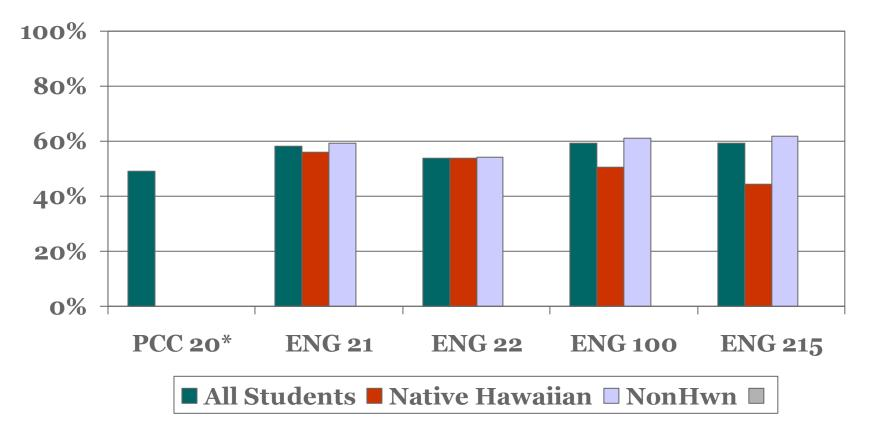
#### Kapi 'olani Gatekeepers Lowest Success

Course	% Students Succeeding (C or higher)	% of headcount
ECON 120	39%	1.1%
BIOL 130L	41%	1.63%
MKT 120	42%	0.64%
MATH 24	42%	5.152%
BIOL 130	44%	2.42%
MATH 25	45%	5.05%
BOT 105	45%	0.55%
BIOL 171	47%	1.21%
ECON 130	48%	1.61%
CULN 111	48%	1.49%

Courses that enroll more than one half of one percent of 2009 – 2010 unduplicated headcount and < 70% are successful (Total Gatekeeper courses = 55)



# Kapi 'olani English Gatekeepers

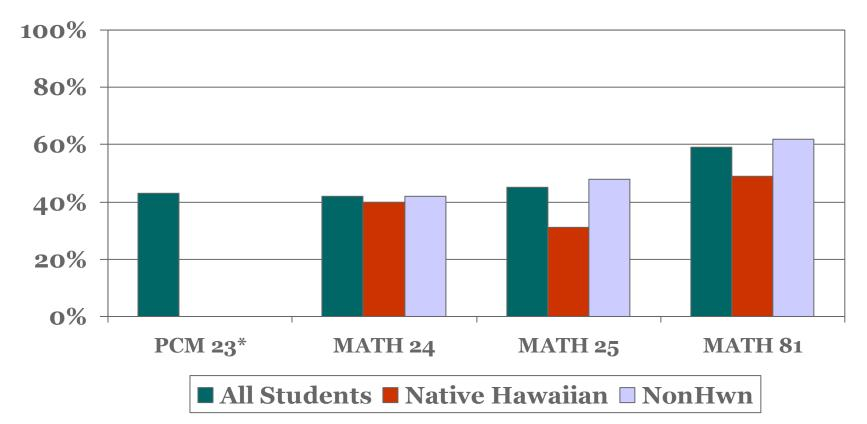


Courses that enroll more than one half of one percent of 2009-2010 unduplicated headcount and <70% are successful.



\* Ethnicity not available

# Kapi 'olani Math Gatekeepers



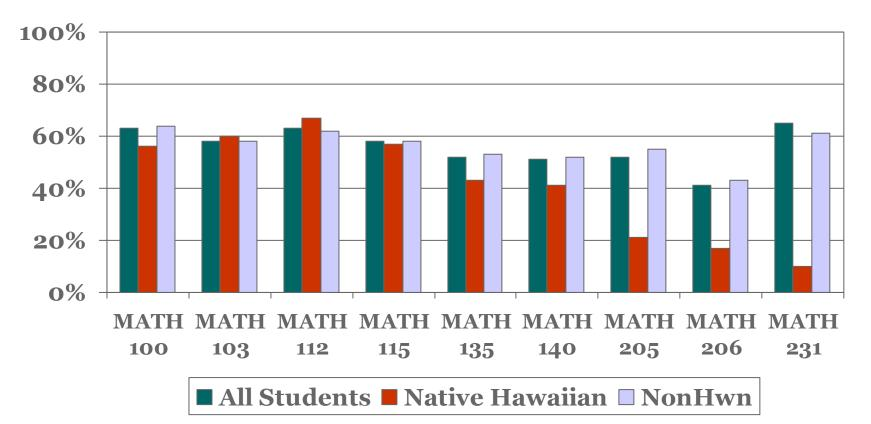
Courses that enroll more than one half of one percent of 2009 – 2010 unduplicated headcount and < 70% are successful.



Success is what counts.

\* Ethnicity not available

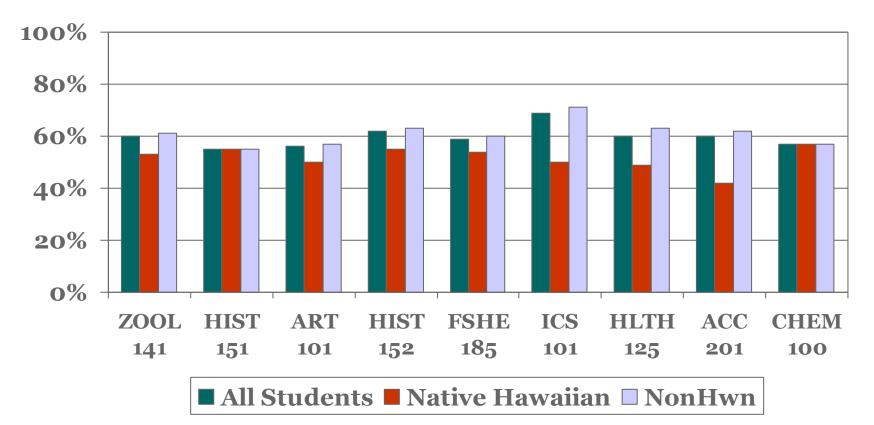
# Kapi 'olani Math Gatekeepers (2)



Courses that enroll more than one half of one percent of 2009 – 2010 unduplicated headcount and < 70% are successful.



## Kapi 'olani Other Gatekeepers



Courses that enroll more than one half of one percent of AY 2009–2010 unduplicated headcount and < 70% are successful.



## **Begin college data**



#### Kaua 'i Gatekeepers Highest Enrollment

Course	% Students Succeeding (C or higher)	% headcount (approximate # )
ENG 100	64%	13% (360)
MATH 24	58%	8%
ENG 22	64%	7%
ICS 100	53%	5%
BUS 120	63%	5%
MATH 22	52%	4%
BUSN 121	64%	3%
ENG 21	55%	3%
ANTH 200	60%	3%
REL 150	64%	3%

Courses that enroll more than one half of one percent of 2009 –2010 unduplicated headcount and <70% are successful (Total Gatekeeper courses = 53)



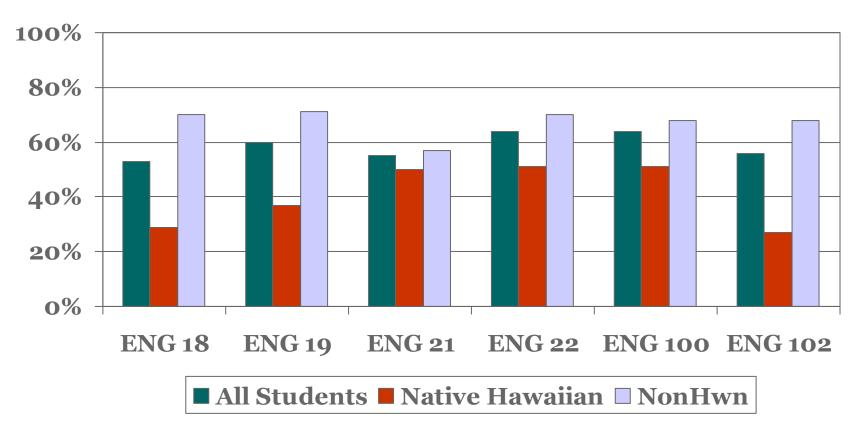
#### Kaua 'i Gatekeepers Lowest Success

Course	% Students Succeeding (C or higher)	% headcount
LING 102	29%	1.42%
SOC 100	38%	1.75%
ZOOL 101L	40%	0.56%
POLS 110	40%	0.74%
MATH 140	43%	0.52%
MATH 50	45%	0.74
BUSN 123	46%	1.04%
NURS 150	48%	0.86%
BOT 105	51% 2.	68%

Courses that enroll more than one half of one percent of 2009 –2010 unduplicated headcount and <70% are successful (Total Gatekeeper courses = 53)



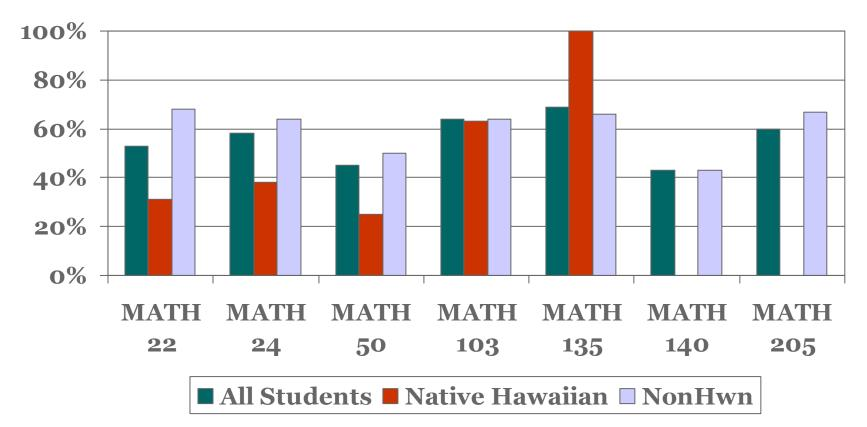
# Kaua 'i English Gatekeepers



Courses that enroll more than one half of one percent of 2009 – 2010 unduplicated headcount and <70% are successful.



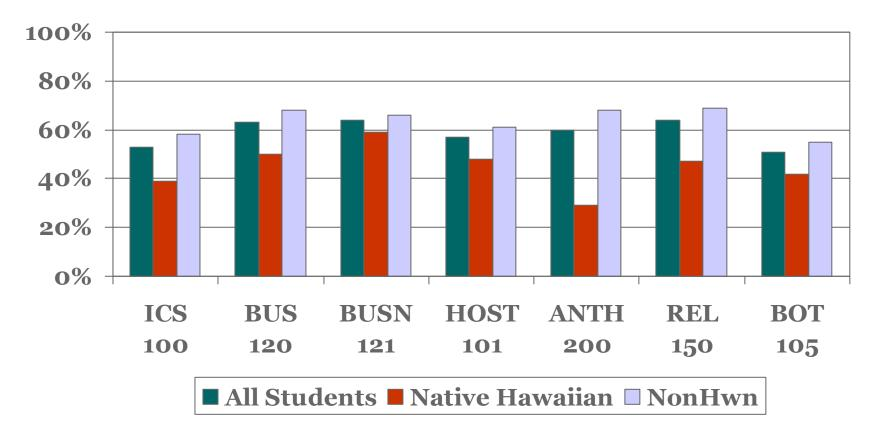
## Kaua 'i Math Gatekeepers



Courses that enroll more than one half of one percent of 2009 – 2010 unduplicated headcount and where < 70% are successful.

NARSTY OF HYPE

## Kaua 'i Other Gatekeepers



Courses that enroll more than one half of one percent of AY 2009 - 2010 unduplicated headcount and < 70% are successful.



## **Begin college data**



#### Leeward Gatekeepers Highest Enrollment

Course	% Students Succeeding (C or higher)	% of headcount (approximate # )
ENG 100	56%	13% (1,922)
PSY 100	57%	11%
HIST 151	68%	10%
SP 151	69%	8%
ENG 22	59%	7%
MATH 73	46%	7%
MATH 83	53%	6%
ENG 21	63%	6%
ART 101	69%	6%
MATH 22	52%	5%

Courses that enroll more than one half of one percent of 2009 – 2010 unduplicated headcount and < 70% are successful (Total Gatekeeper courses = 50)



#### **Leeward Gatekeepers Lowest Success**

Course	% Students Succeeding (C or higher)	% of headcount
MATH 98	43%	0.87%
ACC 124	43%	0.97%
MATH 73	46%	6.51%
MATH 103	46%	4.71%
ECON 120	47%	1.91%
BUSN 121	50%	1.39%
MATH 22	52%	5.03%
ASTR 110	52%	1.91%
ENG 8	52%	0.77%

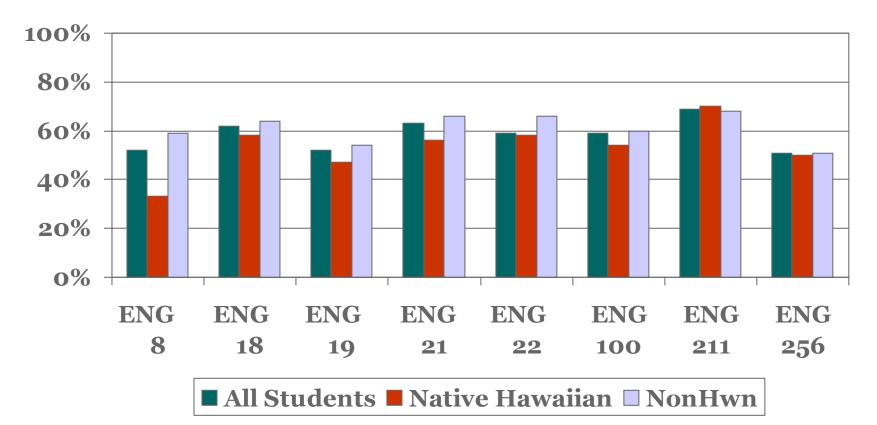
Courses that enroll more than one half of one percent of 2009 – 2010 unduplicated headcount and <70% are successful.

THE SITY OF HTHE OF HTT OF HTHE OF HTH

Success is what counts.

(Total Gatekeeper courses = 50)

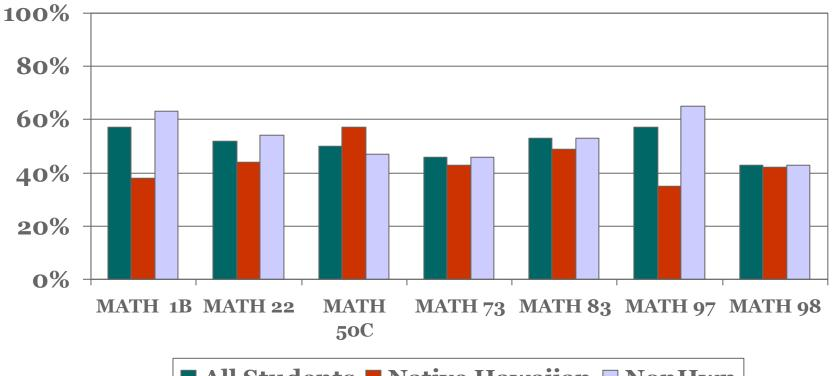
# **Leeward English Gatekeepers**



Courses that enroll more than one half of one percent of 2009 – 2010 unduplicated headcount and <70% are successful.



## **Leeward Math Gatekeepers**

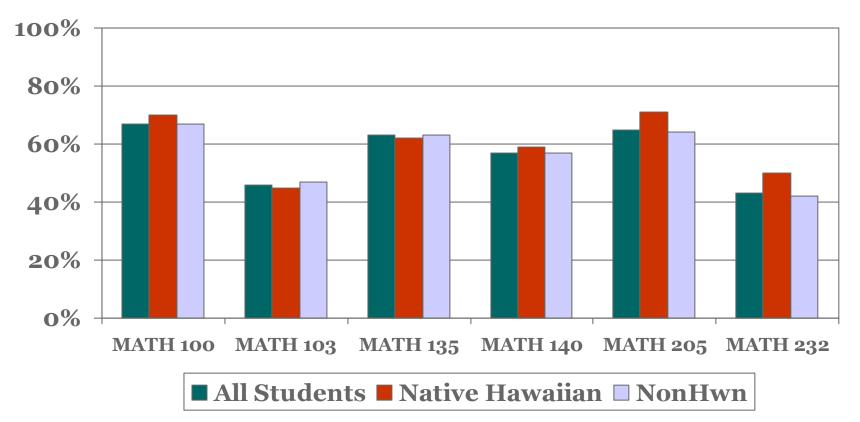


All Students Native Hawaiian NonHwn

Courses that enroll more than one half of one percent of 2009 – 2010 unduplicated headcount and < 70% are successful.



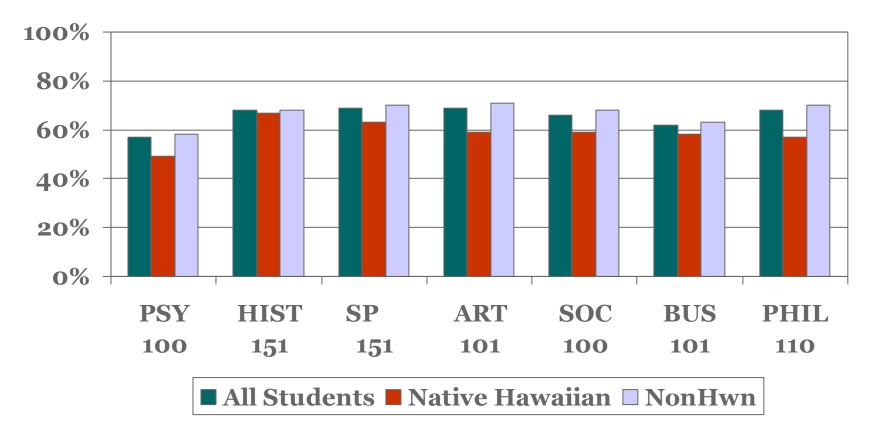
## Leeward Math Gatekeepers (2)



Courses that enroll more than one half of one percent of 2009 – 2010 unduplicated headcount and < 70% are successful.



## **Leeward Other Gatekeepers**



Courses that enroll more than one half of one percent of AY 2009 – 2010 unduplicated headcount and < 70% are successful.



#### Maui Gatekeepers Highest Enrollment

Course	% Students Succeeding (C or higher)	% of headcount (approximate # )
ENG 100	65%	14% (1,144)
PSY 100	60%	8%
MATH 22	48%	8%
ICS 101	61%	8%
ENG 22	68%	7%
MATH 23	51%	6%
BIOL 100	66%	6%
HIST 151	60%	5%
BUSN 150	68%	5%
ANTH 200	53%	4%

Courses that enroll more than one half of one percent of 2009 – 2010 unduplicated headcount and < 70% are successful (Total Gatekeeper courses = 69).



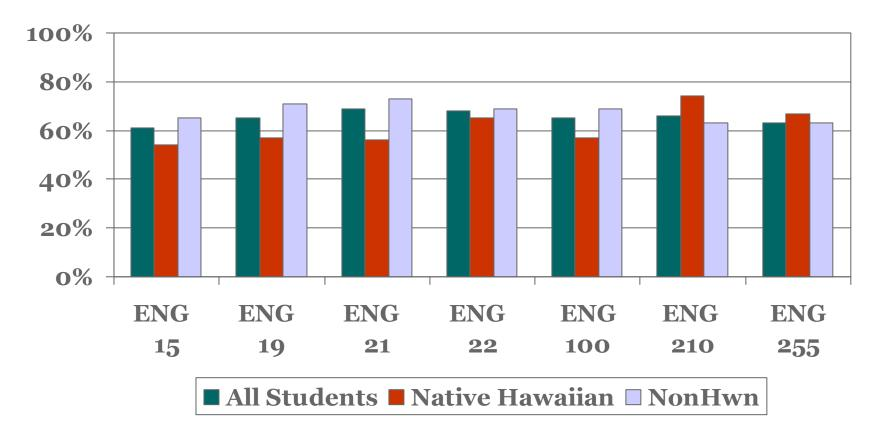
#### **Maui Gatekeepers Lowest Success**

Course	% Students Succeeding (C or higher)	% of headcount
BUSN 123	33%	0.59%
MATH 90V	36%	0.8%
PHIL 100	38%	1.77%
BUSN 121	44%	1.62%
ICS 110	44%	0.69%
IS 150	47%	0.52%
MATH 22	48%	7.76%
SCI 190V	48%	0.63%
MATH 23	51%	6.11%
MATH 100	52%	1.79%

Courses that enroll more than one half of one percent of 2009 – 2010 unduplicated headcount and < 70% are successful (Total Gatekeeper courses = 69).



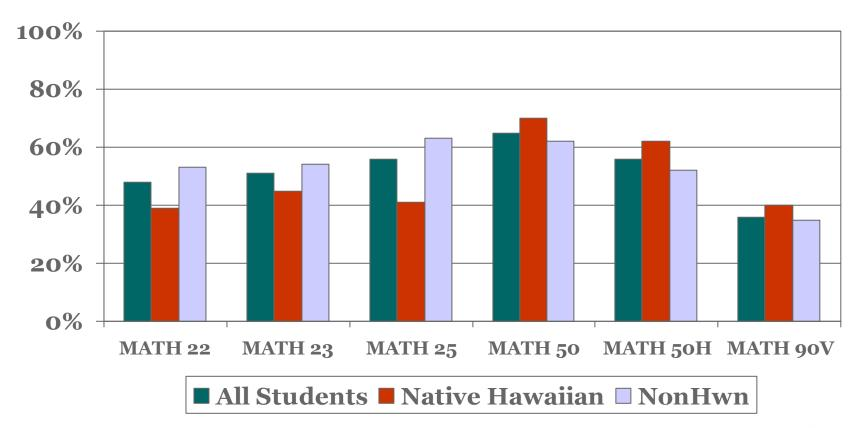
## **Maui English Gatekeepers**



Courses that enroll more than one half of one percent of 2009 – 2010 unduplicated headcount and < 70% are successful.



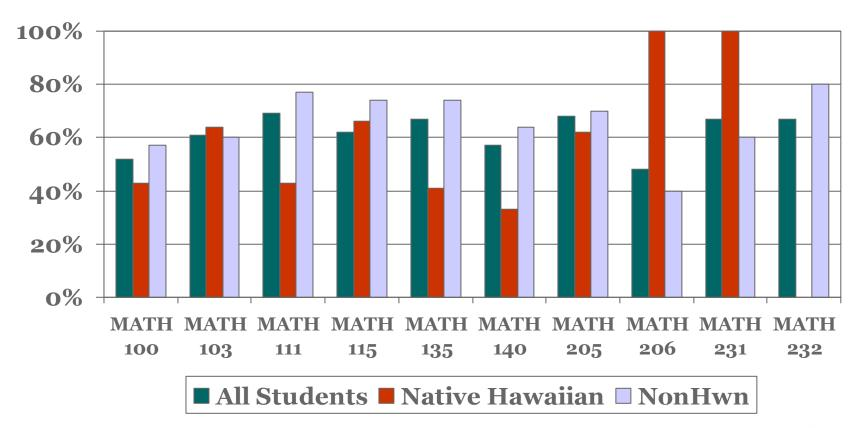
### **Maui Math Gatekeepers**



Courses that enroll more than one half of one percent of 2009 – 2010 unduplicated headcount and < 70% are successful.



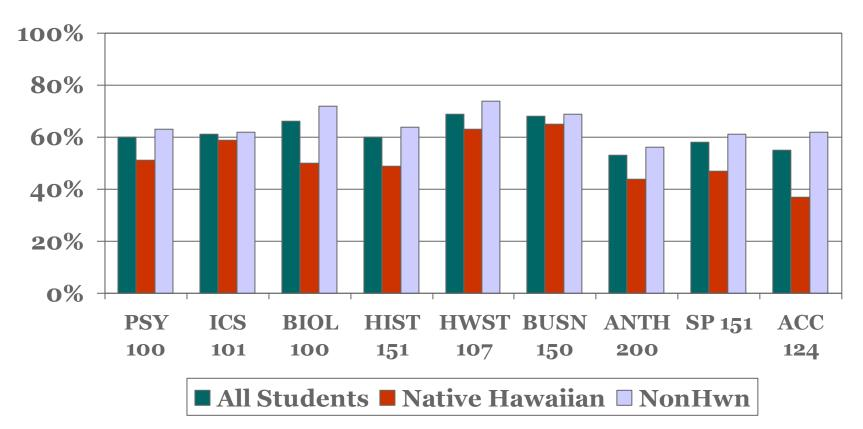
## Maui Math Gatekeepers (2)



Courses that enroll more than one half of one percent of 2009 – 2010 unduplicated headcount and < 70% are successful.



## **Maui Other Gatekeepers**



Courses that enroll more than one half of one percent of AY 2009 – 2010 unduplicated headcount and < 70% are successful.



## **Begin college data**



#### Windward Gatekeepers Highest Enrollment

Course	% Students Succeeding (C or higher)	% of headcount (approximate # )
ENG 100	50%	13% (586)
PSY 100	59%	11%
HIST 152	66%	9%
MATH 25	61%	7%
MATH 24	41%	6%
ENG 22	53%	5%
MATH 22	59%	5%
SOC 100	55%	5%
MICR 130	61%	4%

Courses that enroll more than one half of one percent of 2009 – 2010 unduplicated Headcount and < 70% are successful (Total Gatekeeper courses = 60)



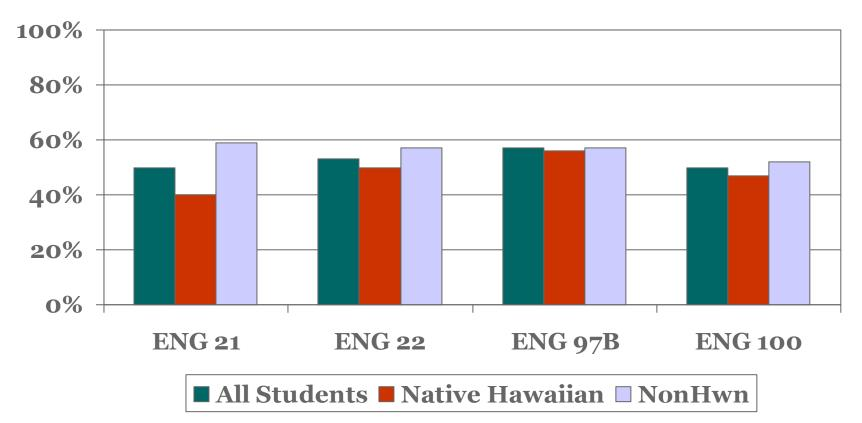
#### Windward Gatekeepers Lowest Success

Course	% Students Succeeding (C or higher)	% of headcount
MUS 253	30%	0.87%
MUS 121C	37%	1.41%
BIOL 171	39%	0.89%
MATH 140	41%	0.63%
MATH24	41%	6.33%
SOC 218	43%	1.21%
MET 101	44%	1.37%
MATH 135	45%	1.93%
CHEM 100	46%	2.71%
ACC 201	47%	2.43%

Courses that enroll more than one half of one percent of 2009 –2010 unduplicated headcount and < 70% are successful (Total Gatekeeper courses = 60)



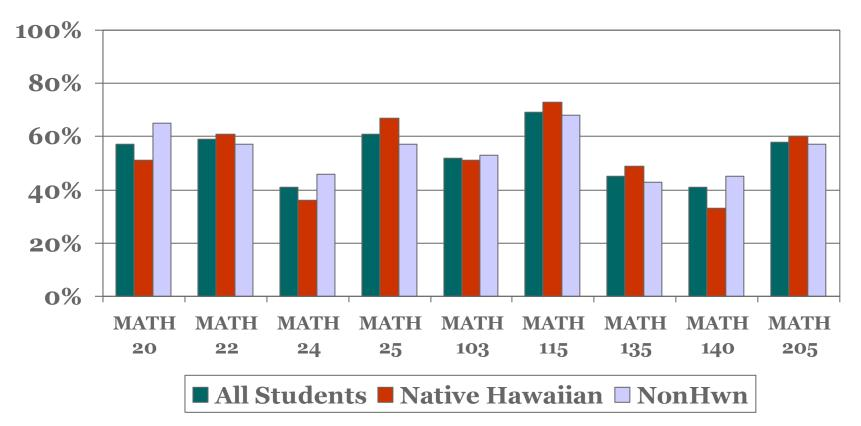
# Windward English Gatekeepers



Courses that enroll more than one half of one percent of 2009 – 2010 unduplicated headcount and < 70% are successful.



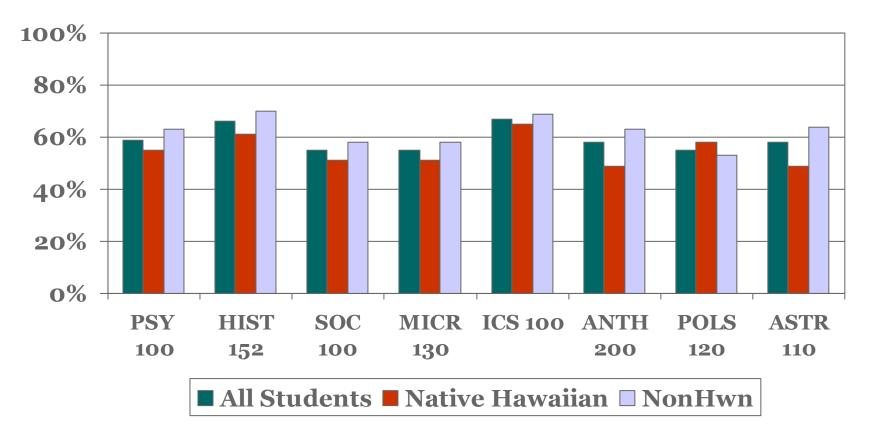
### Windward Math Gatekeepers



Courses that enroll more than one half of one percent of 2009 – 2010 unduplicated headcount and < 70% are successful.



### Windward Other Gatekeepers



Courses that enroll more than one half of one percent of AY 2009 – 2010 unduplicated headcount and < 70% are successful.

